#### 1 Number of course participants by field of study in secondary adult education and adult basic education

#### Secondary adult education

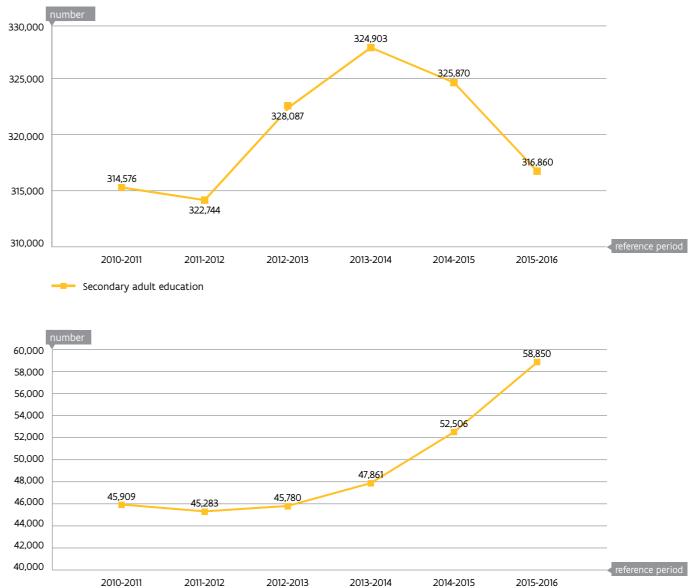
|   | М       | F       | n/a 🖤 | т       |
|---|---------|---------|-------|---------|
| FIELD OF STUDY                                  |         | ·       |       |         |
| Agriculture and horticulture                    | 570     | 921     | -     | 1,491   |
| Bookbinding                                     | 38      | 95      | -     | 133     |
| Building  | 2,483   | 471     | -     | 2,954   |
| Car mechanics                                   | 4,861   | 267     | 3     | 5,131   |
| Caring  | 1,357   | 9,169   | 6     | 10,532  |
| Chemistry                                       | 590     | 271     | -     | 861     |
| Commerce  | 4,803   | 4,737   | 3     | 9,543   |
| Decoration                                      | 14      | 6       | -     | 20      |
| Dutch as a second language                      | 40,967  | 52,570  | 23    | 93,560  |
| Fashion   | 104     | 15,368  | 1     | 15,473  |
| General training                                | 4,498   | 4,869   | 6     | 9,373   |
| Heat and cooling                                | 1,065   | 43      | -     | 1,108   |
| Home economics education                        | 3,050   | 9,687   | 11    | 12,748  |
| Information and communication technology        | 13,378  | 20,405  | 18    | 33,801  |
| Jewellery                                       | 143     | 225     | -     | 368     |
| Lacemaking                                      | 7       | 206     | -     | 213     |
| Languages guide stage 1 and 2                   | 22,869  | 38,283  | 44    | 61,196  |
| Languages guide stage 3 and 4                   | 3,121   | 6,871   | 3     | 9,995   |
| Leather-working                                 | 49      | 355     | -     | 404     |
| Library, archive and documentation science      | 154     | 368     | 1     | 523     |
| Literacy module(s): Dutch and Learning to Learn | 30      | 70      | -     | 100     |
| Maritime education                              | 135     | 7       | -     | 142     |
| Mechanics - Electricity                         | 6,657   | 1,004   | 6     | 7,667   |
| Musical instrument making                       | 193     | 35      | -     | 228     |
| Nutrition                                       | 7,215   | 8,552   | 4     | 15,771  |
| Personal hygiene                                | 199     | 4,398   | 4     | 4,601   |
| Printing technology                             | 6,212   | 7,602   | 11    | 13,825  |
| Special educational needs                       | 124     | 295     | -     | 419     |
| Textile crafts                                  | 3       | 63      | -     | 66      |
| Tourism   | 354     | 300     | -     | 654     |
| Woodworking                                     | 2,703   | 1,118   | 4     | 3,825   |
| Wrought ironwork                                | 118     | 17      | -     | 135     |
| Total   | 128,064 | 188,648 | 148   | 316,860 |

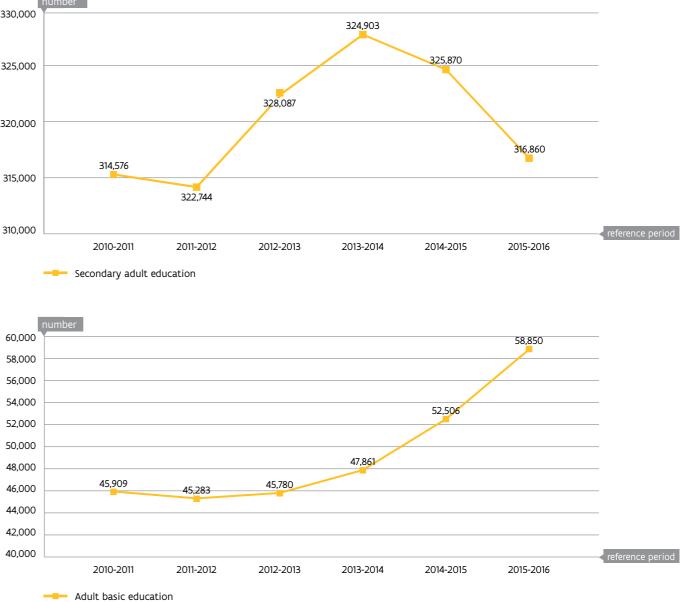
(1) Far a small number of course participants the gender was not registered.

#### Adult basic education

|   | М      | F      | N/A (1) | т      |
|---|--------|--------|---------|--------|
| FIELD OF STUDY                                |        |        |         |        |
| Community studies                             | 4,143  | 7,765  | 1       | 11,909 |
| Dutch   | 1,316  | 2,054  | -       | 3,370  |
| Dutch as a second language                    | 7,974  | 7,761  | 3       | 15,738 |
| Information and communication technology      | 3,047  | 6,630  | -       | 9,677  |
| Languages                                     | 385    | 1,029  | -       | 1,414  |
| Literacy education Dutch as a second language | 5,567  | 6,807  | -       | 12,374 |
| Mathematics                                   | 2,092  | 1,831  | -       | 3,923  |
| Tailor made courses 'Maatwerk'                | 142    | 303    | -       | 445    |
| Total   | 24,666 | 34,180 | 4       | 58,850 |

#### 2 Changes in the number of course participants in secondary adult education and adult basic education (1)





# ADULT EDUCATION STAFF

#### 1 Centres for secondary adult education and centres for adult basic education

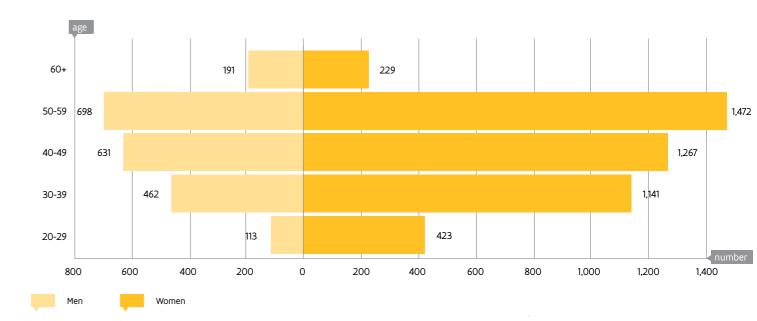
|  | GO | VGO | OGO | Total |
|--|----|-----|-----|-------|
| Centres for adult education<br>(secondary adult education) | 27 | 54  | 25  | 106   |
| Centres for adult basic education                          | -  | -   | -   | 13    |

# A Secondary adult education

1 Staff in secondary adult education expressed in number of persons/number of full-time equivalents

|                                 | Men   | Women |
|---------------------------------|-------|-------|
| Number of persons               | 2,095 | 4,532 |
| Number of full-time equivalents | 1,595 | 3,522 |

### 2 Staff in secondary adult education by age group and gender

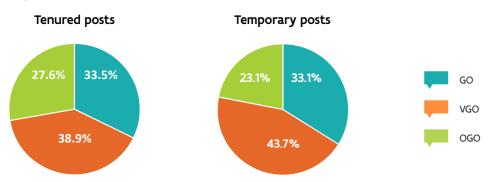


#### 3 Age structure of staff in secondary adult education by educational network and gender

|       | GO  |       |               | VGO |       | OGO   |     | Total |       |       |       |       |
|-------|-----|-------|---------------|-----|-------|-------|-----|-------|-------|-------|-------|-------|
|       | М   | F     | Т             | Μ   | F     | Т     | Μ   | F     | Т     | М     | F     | Т     |
| 20-29 | 41  | 158   | 199           | 48  | 174   | 222   | 24  | 91    | 115   | 113   | 423   | 536   |
| 30-39 | 152 | 402   | 554           | 201 | 479   | 680   | 109 | 260   | 369   | 462   | 1,141 | 1,603 |
| 40-49 | 211 | 406   | 617           | 243 | 540   | 783   | 177 | 321   | 498   | 631   | 1,267 | 1,898 |
| 50-59 | 257 | 436   | 693           | 262 | 637   | 899   | 179 | 399   | 578   | 698   | 1,472 | 2,170 |
| 60+   | 72  | 81    | 153           | 72  | 91    | 163   | 47  | 57    | 104   | 191   | 229   | 420   |
| Total | 733 | 1,483 | <b>2,21</b> 6 | 826 | 1,921 | 2,747 | 536 | 1,128 | 1,664 | 2,095 | 4,532 | 6,627 |
| 55+   | 200 | 296   | 496           | 188 | 370   | 558   | 135 | 256   | 391   | 523   | 922   | 1,445 |

| Total |
|-------|
| 6,627 |
| 5,117 |

#### 4 Staff in secondary adult education by educational network and legal status (full-time equivalents)



5 Staff in secondary adult education by educational network, legal status and gender (full-time equivalents)

|       | Tenured posts |       | Temp  | Temporary posts |       |       | Total |       |       |
|-------|---------------|-------|-------|-----------------|-------|-------|-------|-------|-------|
|       | м             | F     | т     | Μ               | F     | т     | Μ     | F     | т     |
| GO    | 352           | 725   | 1,077 | 198             | 431   | 629   | 550   | 1,156 | 1,706 |
| VGO   | 342           | 910   | 1,252 | 262             | 568   | 830   | 604   | 1,478 | 2,082 |
| OGO   | 285           | 605   | 890   | 156             | 283   | 439   | 441   | 888   | 1,329 |
| Total | 979           | 2,240 | 3,219 | 616             | 1,282 | 1,898 | 1,595 | 3,522 | 5,117 |

#### 6 Staff in secondary adult education by legal status and age group

|                 | 20-29 | 30-39 | 40-49 | 50-59 | 60+ | Total |
|-----------------|-------|-------|-------|-------|-----|-------|
| Tenured posts   | 32    | 731   | 1,177 | 1,696 | 320 | 3,956 |
| Temporary posts | 504   | 872   | 721   | 474   | 100 | 2,671 |
| Total           | 536   | 1,603 | 1,898 | 2,170 | 420 | 6,627 |

#### 7 Changes in staff in secondary adult education by legal status

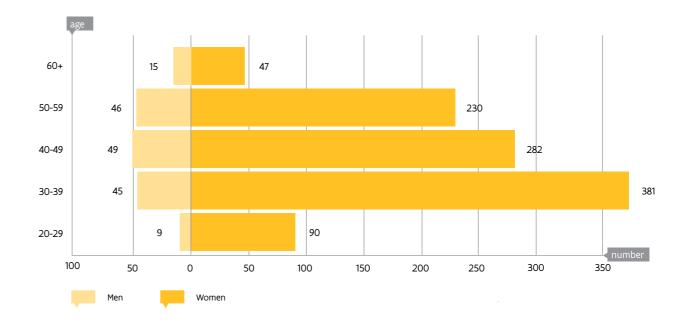
|                 | 2010-2011 | 2011-2012 | 2012-2013 | 2013-2014 | 2014-2015 | 2015-2016 |
|-----------------|-----------|-----------|-----------|-----------|-----------|-----------|
| Tenured posts   | 3,707     | 3814      | 3,897     | 3,944     | 3,947     | 3,956     |
| Temporary posts | 2,577     | 2517      | 2,520     | 2,567     | 2,638     | 2,671     |
| Total           | 6,284     | 6,331     | 6,417     | 6,511     | 6,585     | 6,627     |

# **B** Adult basic education


### 1 Staff in adult basic education expressed in number of persons/number of full-time equivalents

|                                 | Men | Women |  |
|---------------------------------|-----|-------|--|
| Number of persons               | 164 | 1,030 |  |
| Number of full time equivalents | 137 | 762   |  |

#### 2 Staff in adult basic education by age group and gender



### 3 Staff in adult basic education by legal status and gender



(1) In adult basic education, the term 'temporary posts' is not used; all staff members are contractors.



#### 1 Adult education budget and share of adult education in the overall education budget (in thousands of euros)

#### 410,994 Adult education budget Share of adult education in the overall education budget 3.73%

#### 2 Changes in adult education budget by educational network (in thousands of euros)

|                | 2011    | 2012    | 2013    | 2014    | 2015    | 2016    |
|----------------|---------|---------|---------|---------|---------|---------|
| GO             | 95,058  | 99,359  | 100,576 | 104,925 | 108,090 | 111,542 |
| VGO            | 127,756 | 132,634 | 135,141 | 140,082 | 143,018 | 141,936 |
| OGO            | 73,930  | 77,481  | 78,236  | 79,380  | 79,284  | 84,694  |
| Cross networks | 58,549  | 60,873  | 61,043  | 64,204  | 62,952  | 72,821  |
| Total          | 355,293 | 370,347 | 374,996 | 388,591 | 393,344 | 410,994 |

# 1 Approved subsidy amounts and approved subsidy applications in adult education in 2015<sup>(1)</sup>

|                 | Ve                   | iO                                   | 00                   | GO                                   | Tot                  | tal                                  |
|-----------------|----------------------|--------------------------------------|----------------------|--------------------------------------|----------------------|--------------------------------------|
|                 | Amount<br>(in euros) | Number of<br>subsidy<br>applications | Amount<br>(in euros) | Number<br>of subsidy<br>applications | Amount<br>(in euros) | Number<br>of subsidy<br>applications |
| Antwerp         | 115,701              | 2                                    | -                    | -                                    | 115,701              | 2                                    |
| Flemish Brabant | 185,654              | 2                                    | -                    | -                                    | 185,654              | 2                                    |
| BCR             | 7,370                | 1                                    | -                    | -                                    | 7,370                | 1                                    |
| West Flanders   | 660,601              | 3                                    | -                    | -                                    | 660,601              | 3                                    |
| East Flanders   | 606,004              | 9                                    | -                    | -                                    | 606,004              | 9                                    |
| Limburg         | 8,573                | 2                                    | -                    | -                                    | 8,573                | 2                                    |
| Total           | 1,583,902            | 19                                   | -                    | -                                    | 1,583,902            | 19                                   |

(1) Including adult basic education.

ADULT EDUCATION INFRASTRUCTURE