1 Number of course participants by field of study in secondary adult education and adult basic education

Secondary adult education

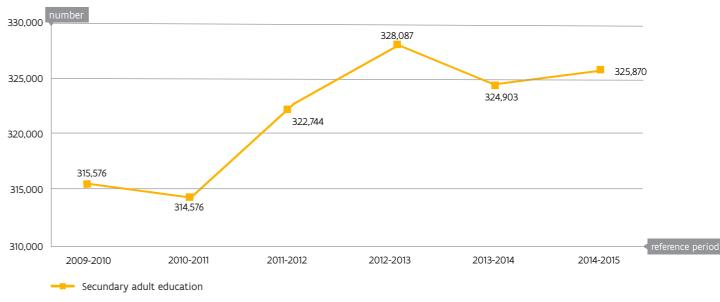
	М	F	n/a (1)	T
FIELD OF STUDY				
Agriculture and horticulture	489	938	-	1,427
Bookbinding	39	90	-	129
Building	2,935	537	1	3,473
Car mechanics	4,664	241	1	4,906
Caring	1,173	8,979	1	10,153
Chemistry	638	244	-	882
Commerce	5,179	5,058	-	10,237
Decoration	9	10	-	19
Dutch as a second language	36,464	49,274	10	85,748
Fashion	98	16,524	-	16,622
General training	4,294	4,613	1	8,908
Heat and cooling	1,269	42	-	1,311
Home economics education	3,262	10,564	5	13,831
Information and communication technology	16,529	25,614	9	42,152
Jewellery	156	186	-	342
Lacemaking	7	212	-	219
Languages guide stage 1 and 2	24,164	41,064	14	65,242
Languages guide stage 3 and 4	3,298	7,085	1	10,384
Leather-working	51	340	-	391
Library, archive and documentation science	148	351	-	499
Maritime education	171	16	-	187
Mechanics - Electricity	7,056	972	3	8,031
Musical instrument making	194	34	-	228
Nutrition	7,954	9,149	4	17,107
Personal hygiene	189	4,323	1	4,513
Printing technology	6,490	7,719	7	14,216
Special educational needs	114	252	-	366
Textile crafts	3	65	-	68
Tourism	191	269	-	460
Woodworking	2,657	1,030	4	3,691
Wrought ironwork	113	15	_	128
Total	129,998	195,810	62	325,870

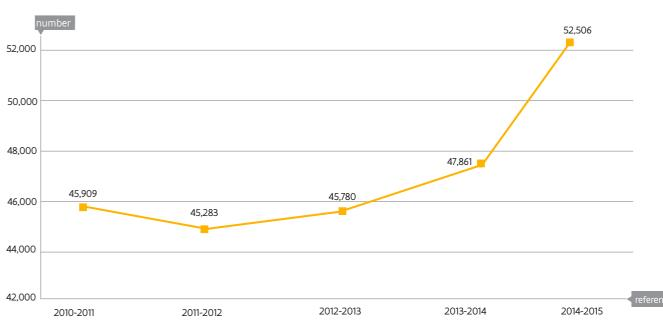
⁽¹⁾ For a small number of course participants the gender was not registered.

Adult basic education

	M	F	T
FIELD OF STUDY			
Community studies	3,762	7,171	10,933
Dutch	1,322	1,831	3,153
Dutch as a second language	7,202	7,718	14,920
Information and communication technology	2,693	5,933	8,626
Languages	375	949	1,324
Literacy education Dutch as a second language	3,984	5,721	9,705
Mathematics	1,896	1,664	3,560
Tailor-made courses 'Maatwerk'	83	202	285
Total	21,317	31,189	52,506

2 Changes in the number of course participants in secondary adult education and adult basic education (1)





⁽¹⁾ In secondary adult education and adult basic education the number of unique enrolments in the same training during the reference period is reported. The school years refer to the relevant reference periods. For adult basic education, only the data for the last 5 reference periods are available



ADULT EDUCATION EDUCATIONAL INSTITUTIONS

ADULT EDUCATION STAFF

1 Centres for secondary adult education and centres for adult basic education

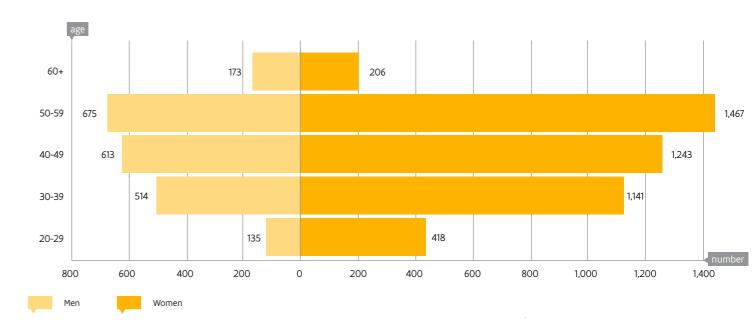
	GO	VGO	OGO	Total
Centres for adult education (secondary adult education)	27	52	23	102
Centres for adult basic education	-	_	_	13

A Secondary adult education

1 Staff in secondary adult education expressed in number of persons/number of full-time equivalents

	Men	Women	Total
Number of persons	2,110	4,475	6,585
Number of full-time equivalents	1,616	3,455	5,071

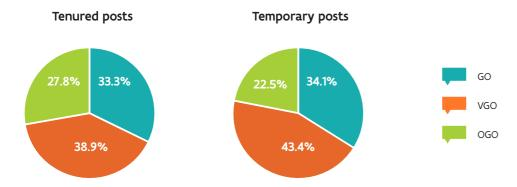
2 Staff in secondary adult education by age group and gender



3 Age structure of staff in secondary adult education by educational network and gender

	GO			VGO		GO VGO OGO					Total	
	M	F	Т	M	F	Т	M	F	Т	М	F	Т
20-29	46	161	207	61	169	230	28	88	116	135	418	553
30-39	171	398	569	215	483	698	128	260	388	514	1,141	1,655
40-49	209	391	600	223	535	758	181	317	498	613	1,243	1,856
50-59	260	431	691	255	644	899	160	392	552	675	1,467	2,142
60+	64	74	138	67	84	151	42	48	90	173	206	379
Total	750	1,455	2,205	821	1,915	2,736	539	1,105	1,644	2,110	4,475	6,585
55+	191	269	460	175	344	519	119	238	357	485	851	1,336

4 Staff in secondary adult education by educational network and legal status (full-time equivalents)



5 Staff in secondary adult education by educational network, legal status and gender (full-time equivalents)

	Tenured posts		Temp	Temporary posts			Total		
	М	F	Т	M	F	Т	M	F	Т
GO	359	717	1,076	211	416	627	570	1,133	1,703
VGO	345	914	1,259	265	534	799	610	1,448	2,058
OGO	282	615	897	154	259	413	436	874	1,310
Total	986	2,246	3,232	630	1,209	1,839	1,616	3,455	5,071

6 Staff in secondary adult education by legal status and age group

	20-29	30-39	40-49	50-59	60+	Total
Tenured posts	41	778	1,167	1,676	285	3,947
Temporary posts	512	877	689	466	94	2,638
Total	553	1,655	1,856	2,142	379	6,585

7 Changes in staff in secondary adult education by legal status

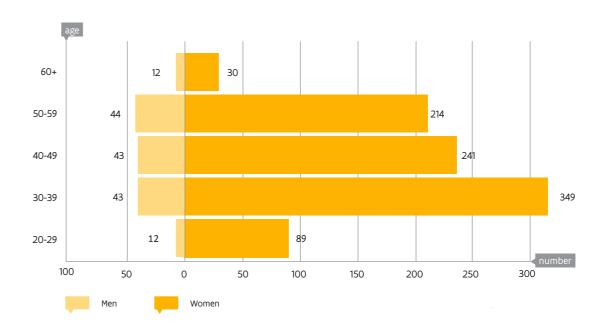
	2009-2010	2010-2011	2011-2012	2012-2013	2013-2014	2014-2015
Tenured posts	3,536	3,707	3,814	3,897	3,944	3,947
Temporary posts	2,644	2,577	2,517	2,520	2,567	2,638
Total	6,180	6,284	6,331	6,417	6,511	6,585

B Adult basic education

1 Staff in adult basic education expressed in number of persons/number of full-time equivalents

	Men	Women	Total
Number of persons	154	923	1,077
Number of full-time equivalents	130	682	812

2 Staff in adult basic education by age group and gender



3 Staff in adult basic education by legal status and gender

	Contractors (1)					
	M F T					
Total	154	923	1,077			

(1) In adult basic education, the term 'temporary posts' is not used; all staff members are contractors.



1 Adult education budget and share of adult education in the overall education budget (in thousands of euros)

Adult education budget	391,665
Share of adult education in the overall education budget	3.60%

2 Changes in adult education budget by educational network (in thousands of euros)

	2010	2011	2012	2013	2014	2015
GO	91,180	95,058	99,359	100,576	104,925	107,817
VGO	120,405	127,756	132,634	135,141	140,082	142,502
OGO	69,869	73,930	77,481	78,236	79,380	79,082
Cross networks	51,832	58,549	60,873	61,043	64,204	62,264
Total	333,285	355,293	370,347	374,996	388,591	391,665

Attention:

The budget for adult education refers to the budget for secondary adult education, higher vocational adult education and specific teacher training.

ADULT EDUCATION INFRASTRUCTURE

1 Approved subsidy amounts and approved subsidy applications in adult education in 2014 (1)

	VGO		OGO		Total	
	Amount (in euros)	Number of subsidy applications	Amount (in euros)	Number of subsidy applications	Amount (in euros)	Number of subsidy applications
Antwerp	-	-	-	-	-	-
Flemish Brabant	221,091	4	42,991	1	264,082	5
BCR	-	-	-	-	-	-
West Flanders	958,852	5	-	-	958,852	5
East Flanders	964,045	6	62,975	1	1,027,021	7
Limburg	157,759	3	-	-	157,759	3
Total	2,301,747	18	105,966	2	2,407,714	20

⁽¹⁾ Including adult basic education.