


FLANDERS IN FIGURES

STATISTICS FLANDERS



INTRODUCTION

The brochure **Flanders in Figures** provides a snapshot of Flanders based on a selection of key Flemish official statistics. The statistics cover a wide range of themes and are grouped into four sections: population and society, economy and enterprises, the environment and government and governance. A brief comparison of the Flemish data with Belgium and other countries in the European Union is included at the end.

Flanders in Figures can be downloaded on the **Statistics Flanders website** (www.statisticsflanders.be). On this website, the statistics included in this brochure can be found in more detail, together with the corresponding datasets and information about the sources and definitions used.

The statistics in this brochure always refer to the **Flemish Region**, except where it is stated that these concern the **Flemish Community**. The Flemish Region is authorized for matters relating to the territory (e.g. economy), the so-called 'place-specific' matters. Matters related directly to the inhabitants, the so-called 'person-related' matters (e.g. culture), fall under the authority of the Flemish Community.

CONTENT

About Statistics Flanders				
1.	Population and society	7		
	1.1 Population	8		
	1.2 Labour	11		
	1.3 Income and poverty	12		
	1.4 Education and training	13		
	1.5 Social cohesion and culture	15		
	1.6 Health and wellbeing	16		
	1.7 Care	18		
	1.8 Sports and tourism	19		
2.	Economy and enterprises	21		
	2.1 Economy and enterprises	22		
	2.2 International trade and digital economy	24		
	2.3 Science and innovation	26		
3.	Environment	27		
	3.1 Spatial use	28		
	3.2 Housing	28		
	3.3 Energy	29		
	3.4 Agriculture	30		
	3.5 Nature and environment	31		
	3.6 Transport	33		
4.	Government and governance	35		
5.	International	39		
More data?				
Δŀ	obreviations	46		

About Statistics Flanders

Statistics Flanders is the network of Flemish government departments and agencies that develop, produce and publish official statistics. These official statistics provide a reliable and high-quality picture of Flanders: from the people who live and work there, the economy and the living environment to the position of Flanders in the world. At the same time, Statistics Flanders provides a broader context, by grouping statistics thematically, mapping trends and putting figures in a geographical perspective.

Statistics Flanders follows a coordinated statistics policy, so that official statistics about Flanders and the underlying data, which can be accessed via the website www.statisticsflanders.be, are easily accessible to everyone. In this way, citizens, organizations and companies are provided with fast, reliable, accurate and independent information about Flanders.

We develop, produce and publish all official statistics about Flanders in accordance with the legal provisions and international principles about quality, relevance and professional independence. These principles can also be found in the four strategic objectives that guide the work of Statistics Flanders:

- official statistics are for everyone;
- · we provide high-quality statistics with a planned approach;
- we are transparent and work independently;
- we work innovatively and focus on the future.

The Flanders Statistics Authority, led by the chief statistician of the Flemish government, coordinates and supports the network Statistics Flanders so that the development, production and dissemination of official statistics across the government is done in a high-quality and systematic way.

Entities of the network Statistics Flanders

Public Governance and Chancellery Policy Area

Department of Public Governance and the Chancellery

Flanders Information Agency

Audit Flanders

Agency for Government Personnel

Agency for Facility Operations

Agency for Home Affairs

Finance and Budget Policy Area

Department of Finance and Budget

Flemish Tax Service Agency

Flanders Foreign Affairs Policy Area

Flanders Department of Foreign Affairs

VisitFlanders

Flanders Investment and Trade

Economy, Science and Innovation Policy Area

Department of Economy, Science and Innovation

Flanders Innovation and Entrepreneurship

Meise Botanic Garden

Flemish Institute for Technological Research

Education and Training Policy Area

Department of Education and Training

Agency for Higher Education, Adult Education, Qualifications and Study Grants

Agency for Educational Services

Agency for Infrastructure in Education

Welfare, Public Health and Family Policy Area

Department of Welfare, Public Health and Family

Flemish Infrastructure Fund for Person-related Matters

Agency for Care and Health

Flemish Social Protection Agency

Growing Up

Child and Family Agency

Flemish Agency for Persons with Disabilities

Public Psychiatric Care Centre - Geel

Public Psychiatric Care Centre - Rekem

Agency for Payment Growth Package

Flemish Agency for Cooperation on Data Sharing between Actors in the Care Sector

Culture, Youth, Sport and Media Policy Area

Department of Culture, Youth and Media

Sports Flanders Agency

Flemish Public Broadcaster

Flemish Regulator for the Media

Work and Social Economy Policy Area

Department of Work and Social Economy

Flemish Service for Employment and Vocational Training

Flemish Agency for Entrepreneurship Training - Syntra Vlaanderen

Agriculture and Fisheries Policy Area

Department of Agriculture and Fisheries

Flanders Research Institute for Agriculture, Fisheries and Food

Mobility and Public Works Policy Area

Department of Mobility and Public Works

Agency for Roads and Traffic

Agency for Maritime and Coastal Services

Flemish Waterways

Flemish Public Transport Company - De Lijn

De Werkvennootschap

Lantis

Environment and Spatial Development Policy

Department of Environment and Spatial Development

Housing Agency - Flanders

Flanders Heritage

Flemish Energy Agency

Agency for Nature and Forests

Research Institute for Nature and Forest

Public Waste Agency of Flanders

Flanders Environment Agency

Flemish Social Housing Company

Flemish Land Agency


Other entities

Flemish Community Commission

Flemish Municipalities and Provinces

Administrative services of the Council of Community education

Flemish Regulator for the Electricity and Gas Market



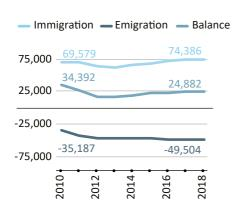
1.1 Population

Source: Statbel, compiled by Statistics Flanders

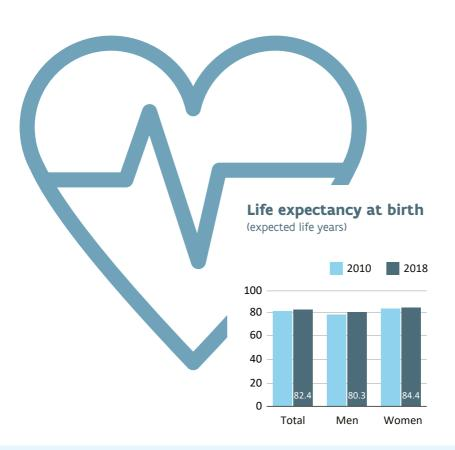
Population (count)			
		2010	2019
	TOTAL	6,251,983	6,589,069
- • •	Men	3,085,334	3,260,033
i ii ii ii ii	Women	3,166,649	3,329,036
	0-17 years	1,225,426	1,277,456
A series (A) to be a series (A)	18-64 years	3,891,512	3,979,562
	65 years and older	1,135,045	1,332,051
	Belgian	5,852,550	5,993,148
	Non-Belgian	399,433	595,921
	Inhabitants per km²	459	484

International migration

(count)








Births and deaths

(count)



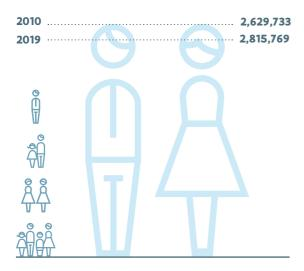






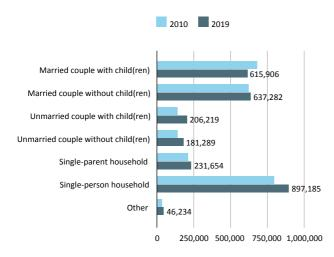
Households

(count)



Household types

(count)



Total fertility rate

(average number of children per woman)

1.81

1.59

2018*


*PROVISIONAL

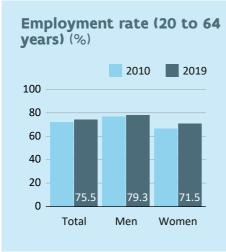


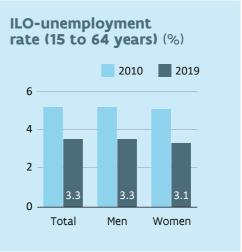
1.2 Labour

Source: Labour Force Survey, Statbel, compiled by Centre of Expertise for Labour Market Monitoring and Statistics Flanders

Population (15 to 64 years) by socio-economic position (count)



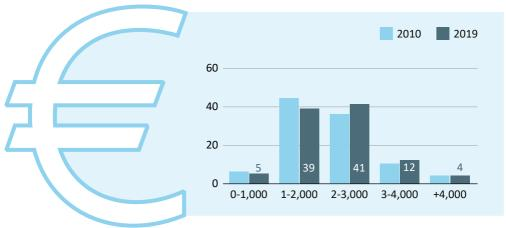


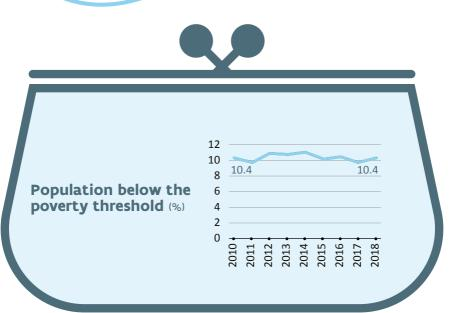


1.3 Income and poverty

Source: EU-SILC, Statbel, compiled by Statistics Flanders

Population by total disposable household income (euro per month) (%)





1.4 Education and training

Sources: Flemish Ministry of Education and Training, Labour Force Survey, Statbel, compiled by Centre of Expertise for Labour
Market Monitoring and Statistics Flanders

Preschooling attendance of 5-year-olds 2018-2019 (%)



99%

Enrolled in preschool

97%

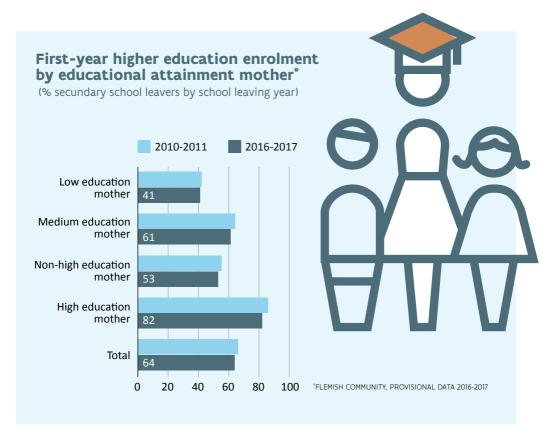
Enrolled and attending at least 220 half days (required for school allowance)

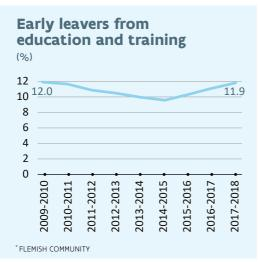




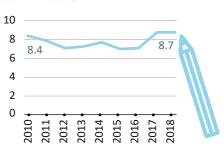
95%

Enrolled and attending at least 250 half days (required to enter primary school)





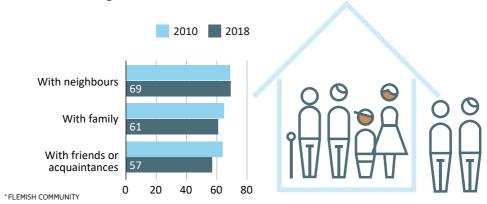
Adult participation in learning (25 to 64 years) during previous 4 weeks (%)



1.5 Social cohesion and culture

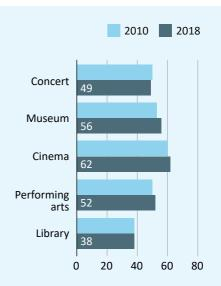
Source: SCV-survey, Statistics Flanders

Population (18 to 75 years) with at least weekly social contact (%)



Culture participation (18 years and older) (%)

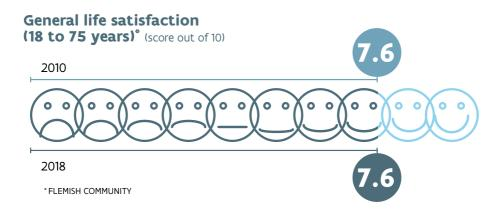





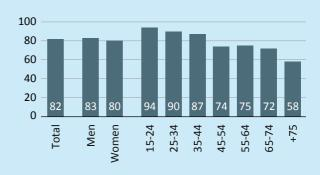
^{*}FLEMISH COMMUNITY

1.6 Health and wellbeing

Sources: Statbel, Sciensano, SCV-survey, compiled by Statistics Flanders

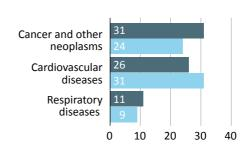








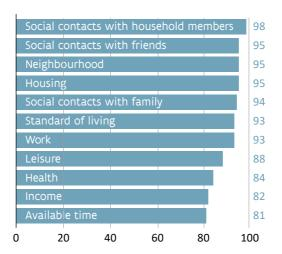






Satisfaction with aspects of life (population 18 to 75 years) in 2018

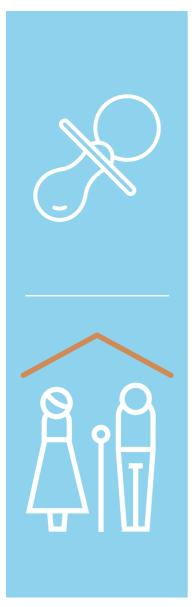
(% (very) satisfied)



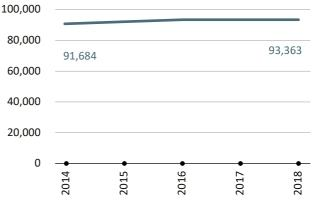
^{*}FLEMISH COMMUNITY

1.7 Care

Sources: IMA, Child and Family Agency, compiled by Statistics Flanders

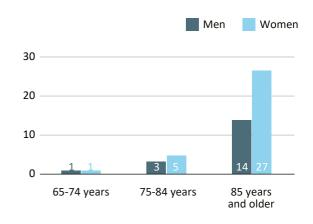


Formal childcare places for babies and toddlers* (count)



^{*}FLEMISH COMMUNITY

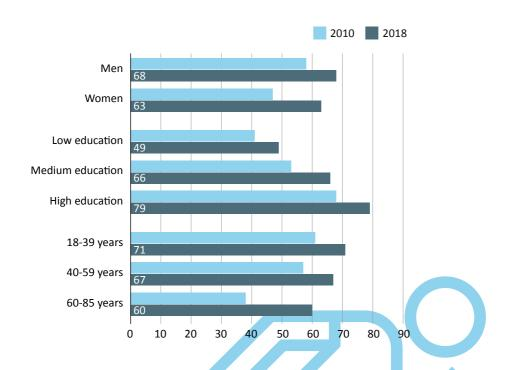
Population in residential care centres in 2018 (%)



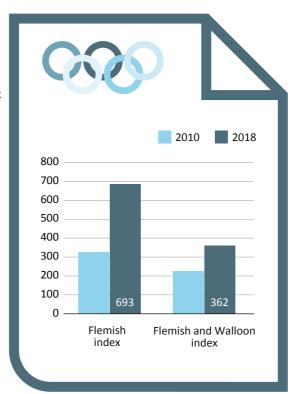
1.8 Sports and tourism

Sources: Sports Flanders Agency, Statbel, SCV-survey, compiled by Statistics Flanders

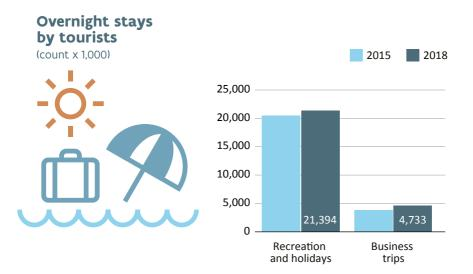
Sports participation (18 to 85 years) (%)



*FLEMISH COMMUNITY



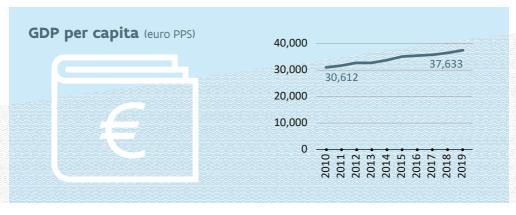
Olympic top sports index (points)



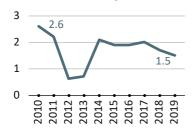


2.1 Economy and enterprises

Sources: Statbel, NAI, NBB, Hermreg-FPB, BISA, IWEPS, Statistics Flanders 2019



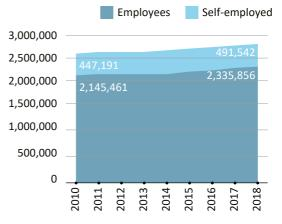
Real economic growth (%)



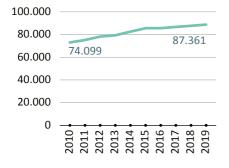


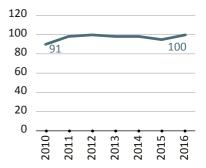
Employment (persons)

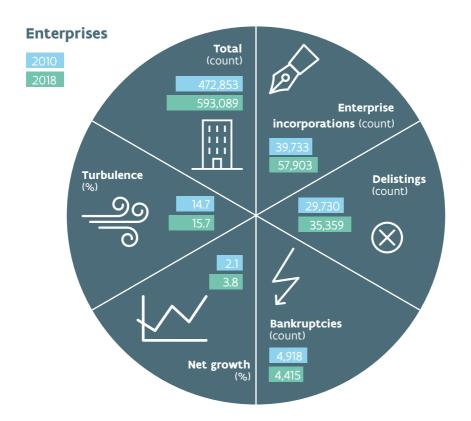




Labour productivity (euro PPS) **Export ratio** (% GDP)

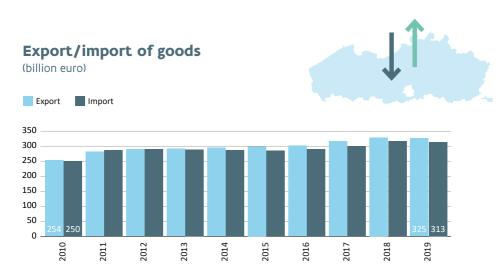






2.2 International trade and digital economy

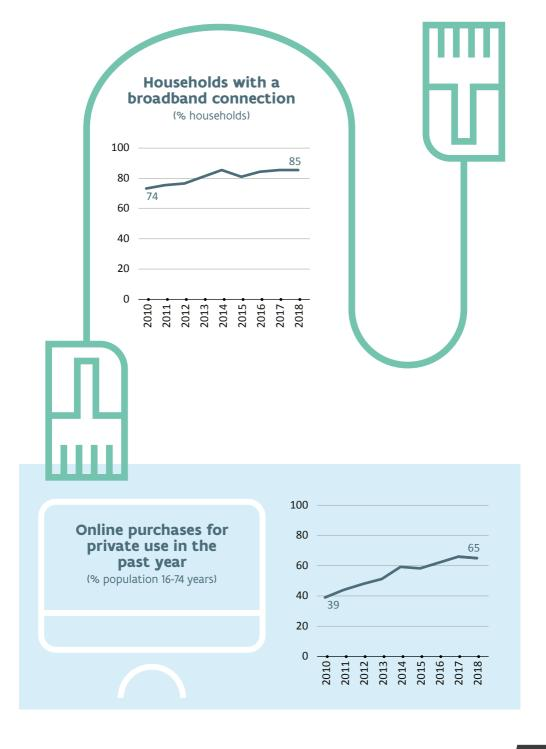
Sources: NAI, Statbel, compiled by Statistics Flanders



Enterprises' turnover from e-commerce

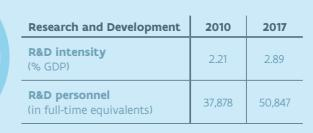
(% of total turnover in previous year in enterprises with ≥ 10 employees)

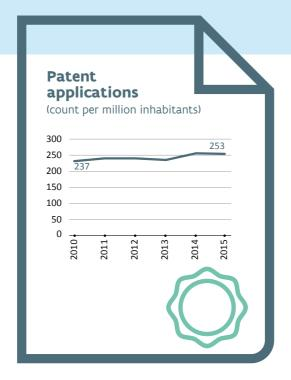




2.3 Science and innovation

Source: ECOOM, compiled by Statistics Flanders





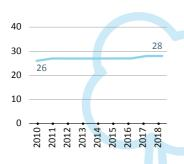


3.1 Spatial use

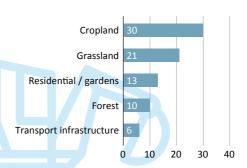
Sources: Statbel, Department of Environment and Spatial Development, compiled by

Built-up area

(% of total area)



Top 5 land use in 2016 (%)

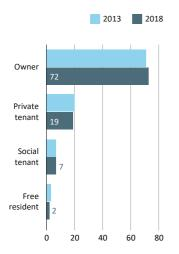


3.2 Housing

Sources: Housing Agency - Flanders/ Centre of Expertise Housing, compiled by Statistics Flanders

Home ownership status

(% households)



Hedonic rental price index

(rental price of the same home with 2010 = 100)

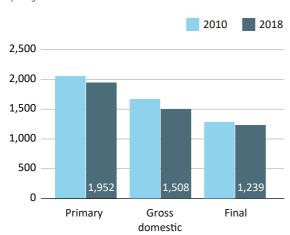


3.3 Energy

Source: Flemish Energy Agency, compiled by Statistics Flanders

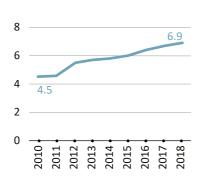
Energy consumption

(petajoules)





Renewable energy in gross final energy consumption (%)






3.4 Agriculture

Sources: VMM-MIRA, Statbel, compiled by Statistics Flanders

Livestock

(number of animals x 1,000)

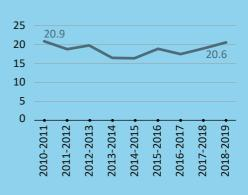
	2010	2018
Dairy cows	285	317
Suckler cows	175	143
Total cattle	1,304	1,283
Sows	506	392
Total pigs	6,037	5,832
Meat chickens	18,310	27,177
Egg-laying chickens	9,961	13,171
Total poultry	29,125	41,011



Average nitrate concentration in surface water in agricultural areas

(mg of nitrate per liter)



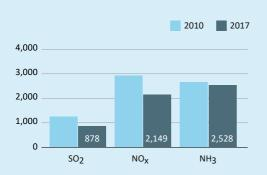


3.5 Nature and environment

Sources: Public Waste Agency of Flanders, VMM-MIRA, compiled by Statistics Flanders



(million acid equivalents)

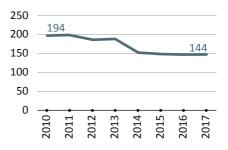






Healthy life years lost due to fine particle exposure

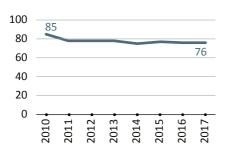
(per 10,000 inhabitants)



Greenhouse gas emissions

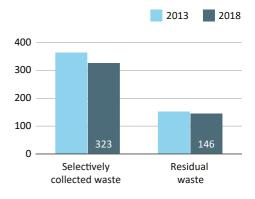
(megaton CO₂-equivalents)





Household waste

(kg per habitant)





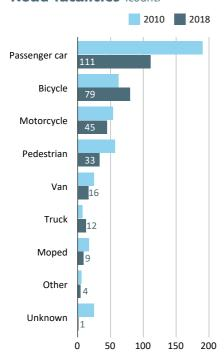
3.6 Transport

Sources: Department of Mobility and Public Works, Flemish Port Commission, Airport Authorities, Statbel, compiled by Statistics Flanders

Modal split according to distance in 2018 (%)

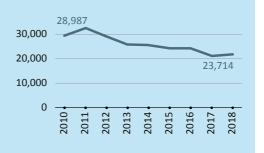
	On foot	Bicycle	Bus tram subway	Train	Car	Other
0.1 to 1 km	50.8	23.9	0.1	0.0	24.0	1.2
1 to 5 km	9.4	25.9	1.6	0.1	59.6	3.3
5 to 10 km	3.0	10.5	7.5	0.3	77.6	1.0
10 to 40 km	0.9	5.0	6.5	5.3	80.2	2.2
40+ km	0.3	2.0	1.7	8.5	83.6	3.8

Road fatalities (count)





Road accidents with fatalities or casualties (count)





(count x 1,000)

	2010	2019
Brussels airport	17,181	26,360
Antwerp	163	306
Ostend-Bruges	214	457
Kortrijk - Wevelgem*	66	71

^{* 2018} numbers instead of 2019

Freight transport (seaports)

(million tonnes)

	2010	2019
Antwerp	178.2	238.2
Ghent	27.3	32.5
Zeebrugge	49.6	45.8
Ostend	4.9	1.6



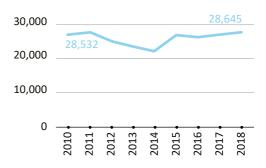
4. Government and governance

Sources: Department of Foreign Affairs, Department of Finance and Treasury, NAI, NBB, SCV-survey, compiled by Statistics Flanders

Staff in Flemish public administation

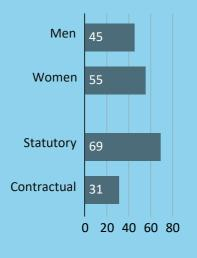
(count)





Characteristics of staff in Flemish public administration

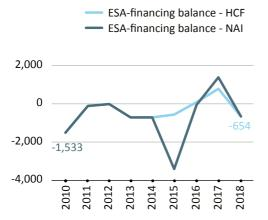
(% FTE)





Balance of revenue and expenditure

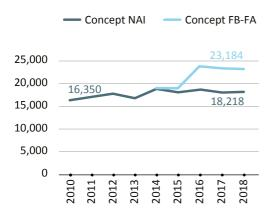
(million euro)






Consolidated debt of Flemish Authorities

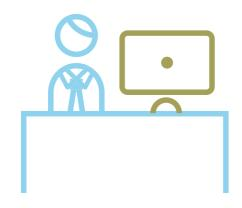
(million euro)

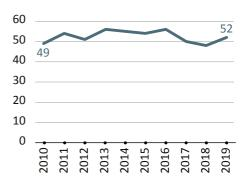




Official development assistance (ODA)

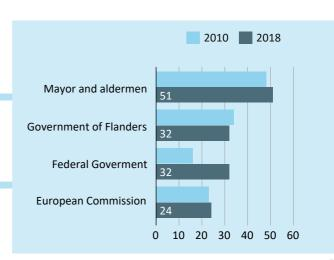
(million euro)





Satisfaction with public policy*

(population 18-85 years) (% (very) satisfied)



*FLEMISH COMMUNITY



5. International

Sources: Statbel, Eurostat, OECD, AMECO, compiled by Statistics Flanders

	FLANDERS	BELGIUM	EU28
Population	2011-2019	2011-2019	2011-2019
(% growth)	4.3	4.1	2.1
Employment rate (20-64 years)	2018	2018	2018
(%)	74.6	69.7	73.1
Population below poverty threshold	2018	2018	2018
(%)	10.4	16.4	16.9
Adult participation in learning (25-64 years)	2018	2018	2018
(%)	8.7	8.5	11.1
R&D intensity	2017	2017	2017
(% of GDP)	2.89	2.70	1.96
GDP per capita	2019	2019	2019
(euro pps)	37,633	36,615	31,919
Households with broadband connection	2018	2018	2018
(% households)	85	84	86
Road fatalities	2017	2017	2017
(number per million inhabitants)	46	54	49
Home ownership status	2018	2018	2018
(% owners)	78.6	72.7	69.3
Export goods	2018	2018	2018
(billion euro)	328	395	1,955
Import goods	2018	2018	2018
(billion euro)	317	381	1,978



More data?

Consult the statistics pages on the websites of the entities in the Statistics Flanders network.

Public Governance and Chancellery Policy Area

Public Governance and Chanceller	y Policy Area	
Statistics Flanders	https://www.statistiekvlaanderen.be/en/home-statistics-flanders	
Flanders Information Agency	https://overheid.vlaanderen.be/authentieke-gegevensbronnen	
Audit Flanders	https://www.auditvlaanderen.be	
Agency for Government Personnel	https://overheid.vlaanderen.be/bedrijfsinformatie	
Agency for Facility Operations	https://overheid.vlaanderen.be/vastgoed/vastgoeddatabank	
Agency for Home Affairs	https://lokaalbestuur.vlaanderen.be/statistieken	
Finance and Budget Policy Area		
Department of Finance and Budget	https://fin.vlaanderen.be/publicaties	
Flemish Tax Service Agency	https://belastingen.vlaanderen.be/publicaties	
Flanders Foreign Affairs Policy Are	ea	
Flanders Department of Foreign Affairs	https://www.fdfa.be/en/oda	
VisitFlanders	https://www.toerismevlaanderen.be/cijfers-en-statistieken	
Flanders Investment and Trade	https://www.flandersinvestmentandtrade.com/en	
Economy, Science and Innovation	Policy Area	
Department of Economy, Science and Innovation	https://www.ewi-vlaanderen.be/en/publications/type/ cijferreeks	
Flanders Innovation and Entrepreneurship	https://www.vlaio.be/nl/andere-doelgroepen/flanders-innovation-entrepreneurship	
Meise Botanic Garden	https://www.plantentuinmeise.be/en/home	
Flemish Institute for Technological Research	https://vito.be/en	
Education and Training Policy Are	a	
Department of Education and Training	https://onderwijs.vlaanderen.be/nl/onderwijsstatistieken	
Agency for Higher Education, Adult Education, Qualifications and Study Grants	https://onderwijs.vlaanderen.be/nl/onderwijsstatistieken	
Agency for Educational Services	https://onderwijs.vlaanderen.be/nl/onderwijsstatistieken	
Agency for Infrastructure in Education	https://www.agion.be/publicaties	

Welfare, Public Health and Family Policy Area

Department of Welfare, Public Health and Family	https://www.departementwvg.be/cijfers-over-het-departement
Flemish Infrastructure Fund for Person-related Matters	https://www.departementwvg.be/vipa/cijfers
Agency for Care and Health	https://www.zorg-en-gezondheid.be/cijfers
Flemish Social Protection Agency	https://www.zorg-en-gezondheid.be/cijfers
Growing Up	https://www.opgroeien.be/cijfers-en-print
Child and Family Agency	https://www.opgroeien.be/cijfers-en-print
Flemish Agency for Persons with Disabilities	https://www.vaph.be/over-vaph/beleid-en-cijfers/cijfers
Public Psychiatric Care Centre - Geel	https://www.opzgeel.be/nl
Public Psychiatric Care Centre - Rekem	https://www.opzcrekem.be
Agency for Payment Growth Package	https://www.groeipakket.be/en
Flemish Agency for Cooperation on Data Sharing between Actors in the Care Sector	https://www.departementwvg.be/wie-wat-het-agentschap
Culture, Youth, Sport and Media P	olicy Area
Department of Culture, Youth and Media	https://cjsm.be
Sports Flanders Agency	www.sport.vlaanderen/kennisplatform
Flemish Public Broadcaster	https://www.vrt.be/nl/info/kijk-en-luistercijfers
Flemish Regulator for the Media	http://www.vlaamseregulatormedia.be/nl/radio-tv-netwerken

Work and Social Economy Policy Area

Department of Work and Social Economy	https://www.vlaanderen.be/departement-werk-sociale- economie/beleid-in-cijfers	
Flemish Service for Employment and Vocational Training	https://www.vdab.be/trends	
Flemish Agency for Entrepreneurship Training - Syntra Vlaanderen	https://odin.syntravlaanderen.be/cijfers-uitgelegd	
Agriculture and Fisheries Policy Ar	rea	
Department of Agriculture and Fisheries	https://lv.vlaanderen.be/nl/voorlichting-info/ publicaties-cijfers/landbouwcijfers	
Flanders Research Institute for Agriculture, Fisheries and Food	https://www.ilvo.vlaanderen.be/default. aspx?tabid=6469&language=en-US	
Mobility and Public Works Policy	Area	
Department of Mobility and Public Works	https://www.mobielvlaanderen.be/studie-onderzoek/ mobiliteit-in-cijfers	
Agency for Roads and Traffic	https://wegenenverkeer.be/cijfers	
Agency for Maritime and Coastal Services	https://agentschapmdk.be/	
Flemish Waterways	https://www.vlaamsewaterweg.be/publicaties/statistieken	
Flemish Public Transport Company - De Lijn	https://www.delijn.be/en/?vertaling=true	
De Werkvennootschap	https://dewerkvennootschap.vlaanderen/	
Lantis	https://lantis.be/	

Environment and Spatial Development Policy Area

Department of Environment and Spatial Development	https://omgeving.vlaanderen.be/cijfers-en-kaarten
Housing Agency - Flanders	https://www.wonenvlaanderen.be/
Flanders Heritage	https://monitor.onroerenderfgoed.be/
Flemish Energy Agency	https://www.energiesparen.be/energiestatistieken
Agency for Nature and Forests	https://www.natuurenbos.be/
Research Institute for Nature and Forest	https://www.inbo.be/nl/natuurindicatoren
Public Waste Agency of Flanders	https://www.ovam.be/afval-materialen/huishoudelijk-afval-en-lokale-besturen/inventarisatie-huishoudelijke-afvalstoffen
Flanders Environment Agency	https://en.milieurapport.be/
Flemish Social Housing Company	https://www.vmsw.be/statistieken
Flemish Land Agency	https://www.vlm.be/nl/themas/Mestbank/Achtergrond/ cijfers-en-studies/Paginas/default.aspx
Other entities	
Flemish Community Commission	https://www.vgc.be/
Flemish Municipalities and Provinces	https://provincies.incijfers.be/dashboard
Administrative services of the Council of Community education	https://pro.g-o.be/over-go/organisatiestructuur/centrale-diensten/afdeling-beleid-en-strategie
Flemish Regulator for the Electricity and Gas Market	https://www.vreg.be/en/figures-and-statistics

Abbreviations

AMECO	Macro-economic database of the European Commission
BISA	Brussels Institute for Statistics en Analysis
E&T	Education and Training
ECOOM	Expertise Centre for Research & Development Monitoring
ESA	European System of Accounts
EU	European Union
Eurostat	Statistical office of the European Union
EU-SILC	EU Statistics on Income and Living conditions
FA	Flemish Authorities
FB	Department of Finance and Budget
FPB	Federal Planning Bureau
FTE	Full-time equivalent
GDP	Gross Domestic Product
HCF	High Council of Finance
HERMREG	Harmonised Econometric Research for Modeling Regions
ILO	International Labour Organization
IMA	InterMutual Agency
NAI	National Accounts Institute
IWEPS	Institut Wallon de l'Evaluation, de la Prospective et de la Statistique
MIRA	Flanders Environment Report
NBB	National Bank of Belgium
NH₃	Ammonia
NOx	Nitrogen oxides
ODA	Official Development Assistance
OECD	Organisation for Economic Co-operation and Development
PPS	Purchasing Power Standard
R&D	Research and Development
SCV	Socio-cultural shifts in Flanders
SILC	Statistics on Income and Living Conditions
SO ₂	Sulphur oxides
Statbel	Belgian statistical office
VMM	Flanders Environment Agency

COLOPHON

Editing: Statistics Flanders

Edition: April 2020

Publisher: Roeland Beerten Havenlaan 88 box 100 1000 Brussels Belgium

Concept and lay out: The Oval Office and Statistics Flanders

Depot number: D/2020/3241/156

Contact: sv@vlaanderen.be

Orders: https://www.vlaanderen.be/publicaties

